

www.nanorem.eu

# Surface functionalization of microbially-synthesized magnetite for improved mobility and reactivity

N Joshi, M Watts, V.S Coker and J.R Lloyd

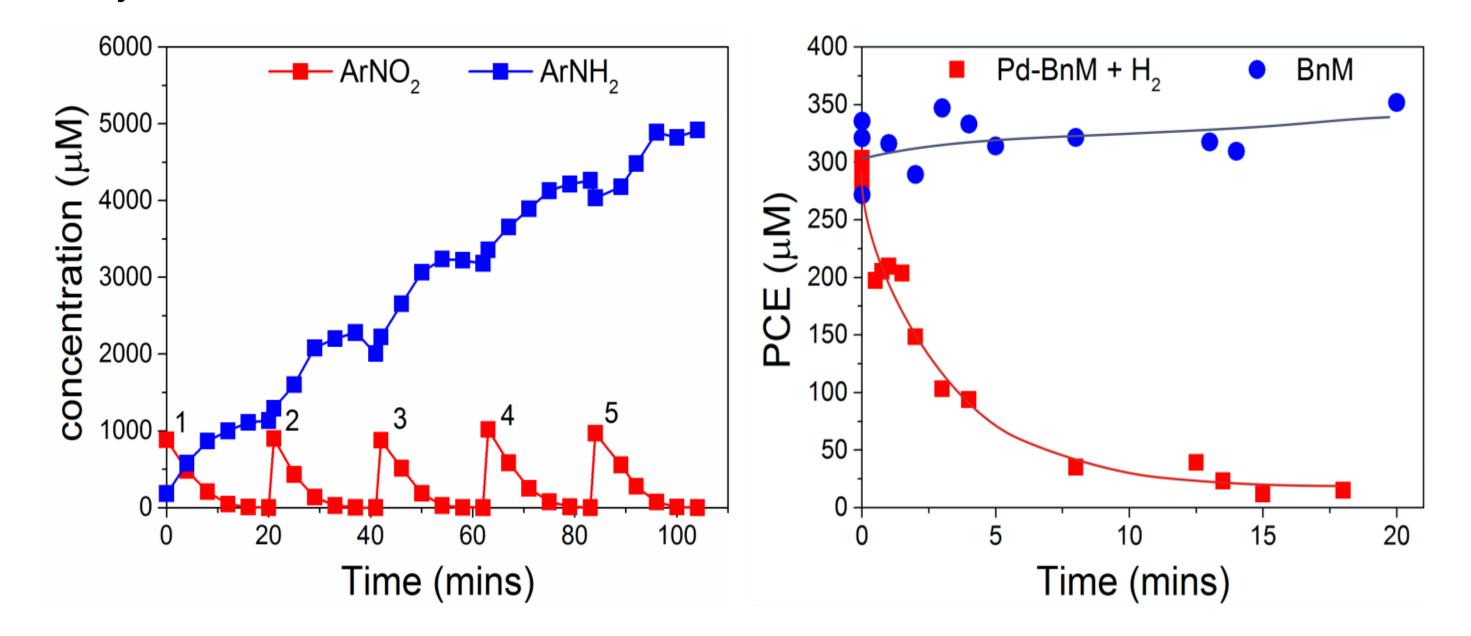
School of Earth, Atmospheric and Environmental Sciences, University of Manchester

NanoRem is a four year, €14 million research project funded through the European Commission FP7.

#### Introduction

- Iron nanocomposites have potential for remediation of heavy metals and organic compounds
- Conventional manufacturing methods are synthetic and involve harsh chemical regimes
- •Nano-scale biogenic magnetite synthesized by the reduction of ferrihydrite by the anaerobic subsurface bacterium *Geobacter sulfurreducens* offers a benign alternative <sup>1, 2</sup>
- •Bionanomagnetite (bnm) is amenable to surface engineering to enhance its reactivity <sup>3</sup>

The palladized bionanomagnetite promotes rapid decomposition of organic compounds nitrobenzene, perchloroethylene and trichloro-ethylene



•Bnm offers a sustainable option for *in situ* remediation of heavy metals and organic compounds

### Objectives

- Column studies to assess transport properties of biogenic magnetite
- Identify the stabilizers that could enhance its mobility in porous medium
- Assess the impact of stabilizers on the reactivity of biogenic magnetite
- Functionalization of bnm with palladium to enhance reactivity against metals and organics

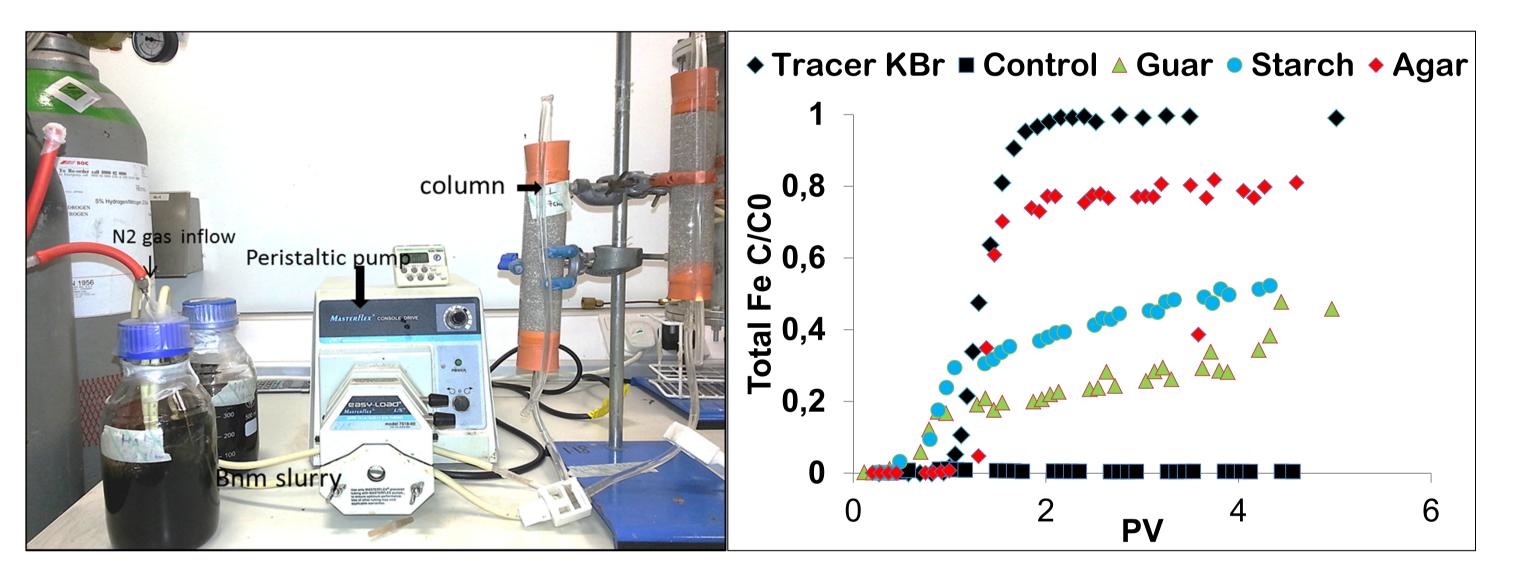
#### **Research methodology**

- Microbiological methods to synthesize biogenic magnetite
- Analytical techniques including XRD and ICP-AES to characterize the magnetite for purity and total iron content
- Column studies involving fine quartz sand (0.3-0.8 mm diam.), as porous medium with an injection velocity of 100 m/d
- Stabilization studies using a variety of coatings to enhance mobility and transport in columns

Fig.2 The concentration of the starting contaminant (ArNO<sub>2</sub>) and accumulation of the reduced product ArNH<sub>2</sub> as a function of time, in the presence of Pd-BnM/H<sub>2</sub>. The number annotations refer to the repeated spiking of the batch experiment with 1000  $\mu$ M ArNO<sub>2</sub>

Fig.3 PCE concentration for synthetic groundwater treated with 1 g/L Fe BnM (blue circles) and the 0.025 g/L Fe Pd-BnM supplied with an excess of  $H_2$  (red squares)

#### 2. Mobility of biomagnetite through columns



 Reactivity studies using model organic (PCE) and metal (Cr(VI)) target compounds for remediation

#### Results

Reductive precipitation of palladium (II) onto the surface of bnm makes it an effective catalyst for the reduction of heavy metals and organic compounds in presence of external electron donor <sup>4</sup>

## 1. Functionalization of bionanomagnetite for remediation of chromium and organic solvents

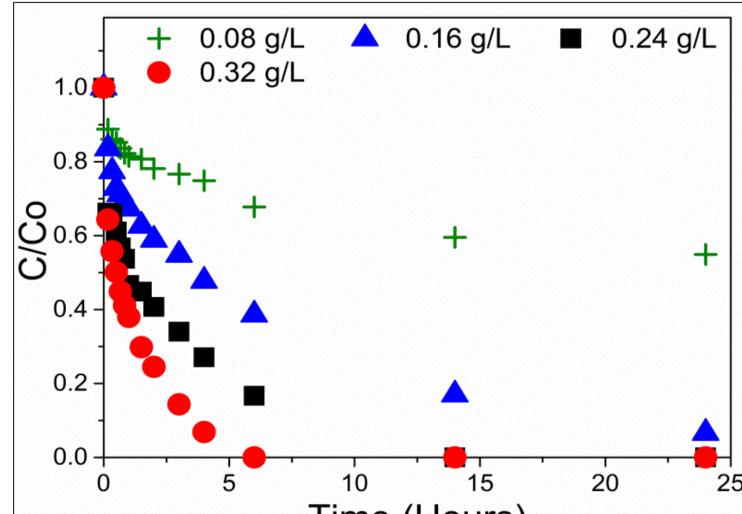


Fig. 4 (a): Columns set up for transport study Fig. 4 (b): Breakthrough curve for tracer (KBr), Control (uncoated) bnm and stabilized slurries with guar, agar and starch. Mobility was enhanced in the order agar>starch>guar>no coating.

### 3. Impact of the coatings on the reactivity of biomagnetite

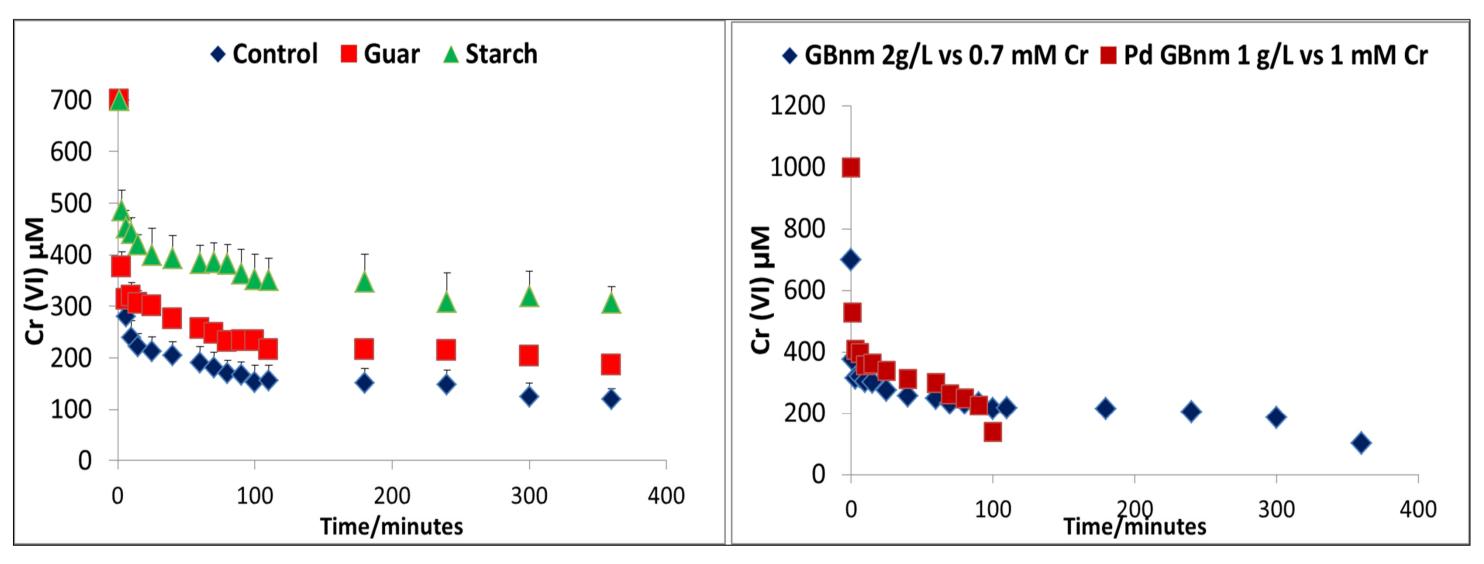


Fig. 5 Reactivity of bnm (control) and stabilized forms (guar and starch), reactivity was reduced, but remained significant, and could be enhanced with Pd additions. Fig.6 Bnm with guar (GBnm) and Pdbnm with guar (Pd GBnm).

#### Conclusion

Pd bnm has significant potential for the remediation of pollutants

Time (Hours)

Fig. 1 C/Co of aqueous Cr(VI) concentration over time with Pd-BnM /  $H_2$  gas in a model Cr(VI) solution. Co denotes the starting Cr (VI) concentration, Cr (VI) level determined by dipheyl carbazide assay

- Stabilization of bnm with guar (3g/L), agar (2g/L) and starch (2g/L) significantly improves its mobility in porous medium, while retaining activity
- The reactivity of coated bnm can be further improved by doping its surface with Pd (0)

Nimisha Joshi, School of Earth, Atmospheric and Environmental Science I.55 Williamson Building, University of Manchester Manchester, UK, M13 9PL Email: <u>nimisha.joshi@manchester.ac.uk</u>

#### References

1.Lloyd, J et al., Biotechnological synthesis of functional nanomaterials.Current opinion in biotechnology. 22(4) (2011) 509-15.

2. Byrne, J.M et al., Scale-up of the production of highly reactive biogenic magnetite nanoparticles using *Geobacter sulfurreducens*. Journal of the Royal Society. Interface (2015) doi: 10.1098/rsif.2015.0240.

3. Coker, V.S et al., Microbial engineering of nanoheterostructures, ACS Nano,4(5) (2010) 2577-2584.

4. Watts, M.P et al., Effective treatment of alkaline Cr(VI) contaminated leachate using a novel Pd-bionanocatalyst; impact of electron donor and aqueous geochemistry, Applied Catalysis B: Environmental, 170-171 (2015) 162-172.



The University of Manchester

**NanoRem** - Taking Nanotechnological Remediation Processes from Lab Scale to End User Applications for the Restoration of a Clean Environment This project received funding from the European Union Seventh Framework Programme (FP7 / 2007-2013) under Grant Agreement No. 309517. This poster reflects only the author's views. The European Union is not liable for any use that may be made of the information contained therein. www.nanorem.et

